

Dental Surgical Microscope SM620/610

Details Make the Difference



Company Profile

Shanghai MediWorks Precision Instruments Co.,Ltd.

Who we are: Medical optical products and service provider.

What we do: We develop and deliver diagnostic and surgical equipments in ophthalmic and dental industries.

Vision: Apply new technologies in the field of medical optics to create high-precision, digital and intelligent products, so that we can help doctors to alleviate the suffering of patients.

Mission: We are dedicated to every detail in product development and manufacturing process to serve the customers at a reasonable cost.



On-line service with zero delay



Timeless quality with zero tolerance



Meeting demands with zero compromise



LED Display

Visually display light mode, zoom magnification factor and brightness adjustment



Larvue

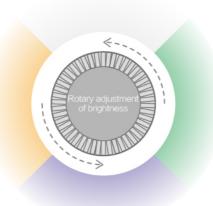
Single finger control

Holding the handle, and adjust the magnification knob, multi-funcion knob and variofocus with ONLY one finger.

White light source

Multi-function knob

Orange filter mode



Green filter mode

Fluorescence light source





White light source

Using the best medical LED light source with high CRI, excellent color restoration and uniformity of lighting spot.



Orange filter

Used for material filling, can prevent resin material curing too fast.



Green filter

Using for observing the small vessels and bleeding points in the blood environment.



Fluorescence light source

Using for removing the caries part of the dental caries, fluorescence light can helps the dentists to distinguish the caries part more easily which is red in the eyepiece, and it is also easier to confirm whether the caries part has been removed completely.



Top Optical Quality

Imported German SCHOTT optical lens, application of apochromatic design, multi-layer optical coating, high resolution, extended depth of field, greatly reducing the fatigue of the dentists' eyes.



Variofocus Objective

Working Distance: 200-430mm

When the tooth is defocus, there is no need to move the microscope or change the working position. Just adjust the variofocus objective lens to focus, efficient and fast.



Excellent Balance Arm

Equipped with dual-joint balance adjustment, even attached external acessories such as SLR cameras, mirrorless digital cameras, video cameras, etc., the balance arm assures a ultra-smooth and comfortable operation during reposition of the microscope.





0°-180° Inclinable Binocular Tube

In accord with ergonomics, the widest range and angle can improve working comfort for dentists, reduce the suffer from back, neck and shoulder pain.

Pendulum Function

Adjusting rotation ring to keep the binocular tube always in horizontal status. Working with binocular extender, rotate the binocular 25°.





4 in 1 moudle

Integrate 30° extender, beam splitter, rotation ring and 4K camera, not only improves the optical performance, but also reduces the weight of external accessories. Internal 4K camera with lower noise, higher sensitivity and resolution. Equipped with wireless foot pedal, allows to capture photos and videos without touching the microscope, the collected photos are stored in high-speed SD card, real-time wireless signal transmission, also adapt for Mediview software which is independently developed by MediWorks.

MediView Software

Picture Management System

Mediview software is based on digitization and internet with intelligent case management and simple operation interface. It can be connected to the digital module of the microscope through wireless or HDMI cable to record therapeutic process, also can save all of cases in database for easy review.



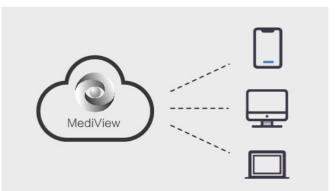


Image Contrast

One screen can show two or four pictures, with search and edit function which is helpful for clinical communication, education, research, etc.,

Telemedicine

Easy for remote dentists to review picture and diagnosis. Dentists can inform the patient for further treatment if there is intractable case.





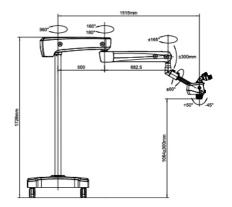
More optional accessories

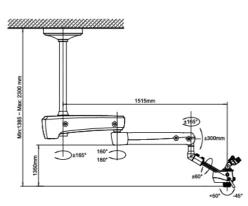
4 in 1 module, 30° extender, beam splitter, rotation ring, Sony/Nikon/Canon SLR digital camera adapter, wireless foot pedal, laser protection kit, long zoom objective lens etc.,

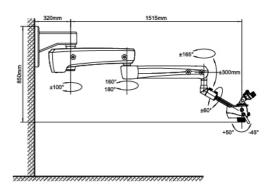
Specification

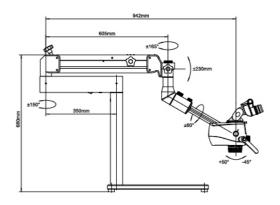
Basic Configuration	SM610	SM620								
Magnification system	Manual magnification changer	Zoom magnification changer								
	0.4x, 0.6x, 1x, 1.6x, 2.5x	0.4x - 2.4x								
Focus	F=250mm / Fine focusing range 13mm	Varifocal 120, F=200 - 320mm								
Connecting arm	120° bala	nce arm								
Eyepieces	12.5x wide-field eyepieces, diopter adjustable of eyepiece ±7D									
Binocular tube	180° tiltable tube									
Pupil distance adjustment	52 – 75mm									
Filter	Orange filter, Green filter									
Illumination source	LED 5700K									
Illumination spot	> ∳ 70mm@	@250mm								
Mount options	Floor stand, Ceiling mount	t, Wall mount, Table top								
Configuration options										
Lighting mode		Fluorescence								

	Fluorescence										
Varifocal 120, F=200 - 320mm											
Varifocal 230, F=200 - 430mm	Varifocal 230,F=200 - 430mm										
HD1080P output											
1/3" CCD Inte	rface F=55mm										
Canon/Nikon/SONY SL	R digital camera adapter										
30° binocular extender + beam splitter + rotation ring + 4K camera											
2:8 or 5:5											
30° binocular extender, 30° bi	inocular extender & beam splitter										
2	5°										
It protects the dentist'	s eyes against damage										
Increase the	depth of field										
Splash protection f	or the objective lens										
	Varifocal 230, F=200 - 430mm HD1080P output 1/3" CCD Inte Canon/Nikon/SONY SL 30° binocular extender + beam 2:8 d 30° binocular extender, 30° bi 2 It protects the dentist' Increase the										









	 		 	 	 	 						_		_					_	 -	_	 	-	 	_	 -	
																											1
-																											i.
i i																											
i i																											
i i																											
i i																											
i i																											
i i																											
1																											
1							- 1	Δ.	\sim	\sim	n	0	11	1	n	ŧ٢											
1							^	~	У	C		U	y			I.C	,										
1									-				-														
1																											- 5
1																											- 5
1																											- 1
1																											- 2
1																											- 1
																											- 2
																											- 1
																											- 1
!																											- 1
Ľ																											- 2
`-	 	-	 	 -	 -	 -			-		-			-		-		-		 -		 -		 		 -	-

Shanghai MediWorks Precision Instruments Co.,Ltd.

Add:Hall 7, Ming Pu Plaza, No. 3279, San Lu Rd, Min Hang District, Shanghai, 201100,China Tel: +86-21-54260421 54260423 Fax:+86-21-54260425 Email: Marketing@mediworks.biz

201710B *Subject to change in design or specification without advance notification

Follow Us on



Details Make the Difference